

#### **Applications of Interest:** A Relational Database Approach to Managing Control System Software Applications

Debby Quock PCaPAC 2006





GO

A U.S. Department of Energy laboratory managed by The University of Chicago



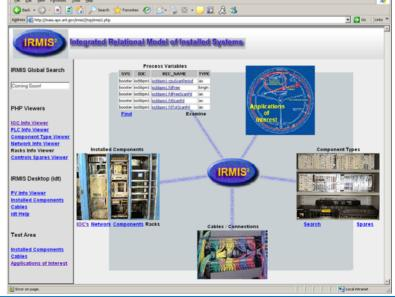
# **Applications of Interest (AOI) - Overview**

- IRMIS Background
- What is an AOI?
- AOI Attributes
- AOI Crawler
- AOI Viewer
- AOI as an Engineer's Tool
- AOI as a Manager's Tool
- Summary of AOI Principal

# What is an Application of Interest?

- AOI (Applications of Interest) is a database software application that is used as an extension of IRMIS
- Main purpose of AOI is to identify, track, provide links to supporting documentation, and report the state of control system "applications of interest"
- An Application of Interest is any set of code (source code, databases, sequence programs, configuration files, displays) that performs a controls function requested by a customer
- Numerous possibilities exist to integrate AOI with file storage utilities such as SVN and Integrated Content Management System (ICMS), APS operations logging utilities such as the Controls Group Logbooks, APS online work request procedures, and more...
- Examples of AOIs at APS
  - LINAC RF Switching Control System
  - Vacuum Valve Control
  - Machine Protection System (MPS)
  - Over 130 AOIs cataloged already for the APS linac, expect to exceed 300

- IRMIS is the collaborative effort between several EPICS sites to build a common relational database schema for documenting large and complex accelerator control systems
- At the Advanced Photon Source, IRMIS is a collection of Java, PHP, and Perl tools that search and populate a MySQL database
- IRMIS stores information on programmable control devices such as IOCs and PLCs, and the process variables and interconnecting hardware shared among these devices
- The user interface for IRMIS is organized into the separate viewers:
  - IOC
  - PLC
  - Component Type
  - Network
  - Controls Spares
  - Cables
  - Applications of Interest






#### How to define an AOI ...

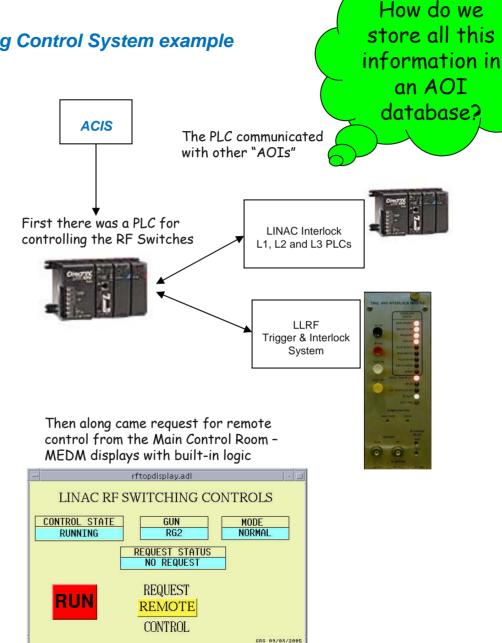
#### ...Let's start with LINAC RF Switching Control System example

The PLC had Touch Screens with built-in logic for User Interface Control

CONTROL STATE MALTI STATE INDIGATOR CHANGE SCREDN	GUN HODE	
GUN		SWITCHING
CHANGE SCREEM		
CHANGE SCREEN L3		
ONLY	SWITCH POSITION SHI SHO SHO SHO SHO HCTURE 1 1 1 1 1 1 1 1 1 REDUCT 1 1 1 1 1 1 1 1	STATUS

#### MEDM displays monitored RF switch positions





# Start by defining the attributes of the AOI...

#### AOI attributes defined by controls developers:

Attribute	Example
AOI Name	aoi_sr_mps_system_latch-card
Cognizant 1	Marty Smith
Cognizant 2	Ned Arnold
Customer Group	Controls
Criticality	2 Equipment or Beam Inhibit Risk
Description	The latch cards are installed in 20 VP IOCs around the ring.
Status	Active
Functional Criteria	A validation procedure confirms the functionality of the system after every shutdown.
Keywords	MPS, latch card, beam inhibit
Notes	Request was made to Operations Group on 10/29/06 to add list of process variables to dump data printout following an MPS trip.
EPICS Top Displays	<ul> <li>/usr/local/iocapps/adlsys/srbpm/miscApp/mainMPS.adl</li> <li>/usr/local/iocapps/adlsys/sr/mpsApp/MPS-latchMasterPanel.adl</li> </ul>
Revision History	Storage ring MPS latch card consolidation project began April/May 2006 shutdown. New EPICS sequence program was installed for sectors 1 through 14, and 35 through 40.
Documents	ICMS

A two-level hierarchy relationship of parent-child is used to identify closely associated AOIs

Example

Parent AOI:	aoi_	_linac_	_diagnostics_	_flag
-------------	------	---------	---------------	-------

Child AOI: aoi\_linac\_diagnostics\_flag\_fs-1 aoi\_linac\_diagnostics\_flag\_fs-4 aoi\_linac\_diagnostics\_flag\_fs-7

Fields in an AOI Name:

aoi\_<machine>\_<technical system>\_<unique function>\_<child>

## **AOI Criticality Levels**

- 1. Personnel Risk [e.g., Radiation Safety System]
- 2. Equipment or Beam Inhibit Risk
- 3. Beam Performance Risk
- 4. General Operations
- 5. R&D [e.g., Test Stand]

## **Options for AOI Status**

- Active
- Inactive
- Decommissioned
- Under Development
- Other

## **AOI Crawler**

- AOI Crawler parses EPICS IOC startup command files to retrieve information about:
  - User programmable components (IOCs, PLCs, LabView, ...) associated with each AOI
  - Process variables (PVs) associated with each AOI
  - And any startup command line that an AOI EPICS developer wants to be stored in the AOI database for later viewing directly through IRMIS
    - sequence programs Id < mpsTesterSingleLatchCard.o
    - configuration data
       MpcConfig 0,0x3100,80,3
- AOI Crawler is written in Perl, runs continuously
- AOI Crawler writes information to a MySQL relational database
- Parsing requires unique AOI comment lines in the startup command files

#### **Example AOI Marked Up IOC Startup Command File**

# Absorber Databases
#dbLoadRecords ("vpApp/absDb/H2O-xx-FlowPres.db", "SECTOR=05, NODE=18")
#dbLoadRecords ("vpApp/absDb/H2O-xx-FlowPres.db", "SECTOR=06, NODE=20")



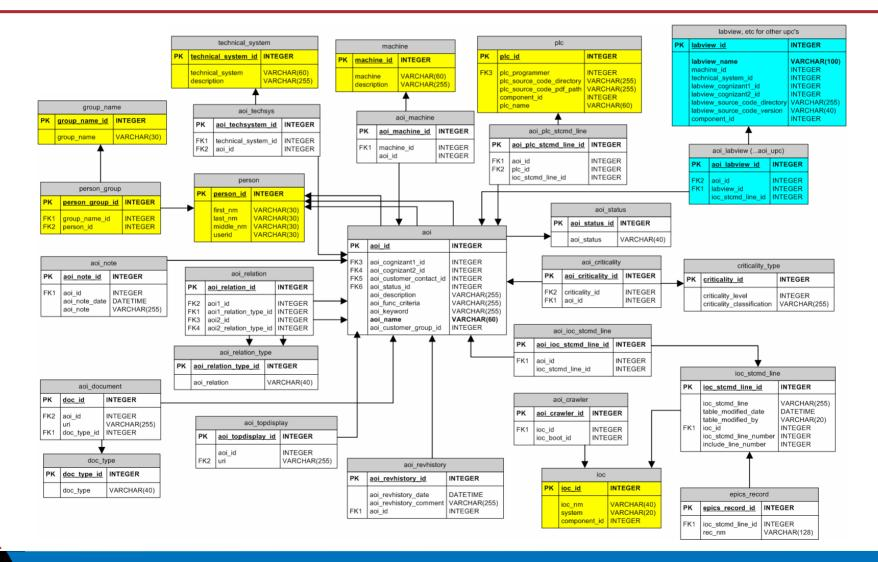
#### #<aoi name="aoi\_sr\_absorber\_water\_s5">

dbLoadRecords ("vpApp/absDb/DL250stat.db","name=S05:H20:PLC,addr=L1 N20 P1 S1") dbLoadRecords ("vpApp/absDb/PlcVersionInfo.db","name=S5VP:H20:PLC,addr=L1 N20 P1 S1") dbLoadRecords ("vpApp/absDb/H2O-xx-FlowPresOdd.db","SECTOR=05,addr=L1 N20 P1 S1") dbLoadRecords ("vpApp/absDb/H2O-xx-FlowPresEven.db","SECTOR=06,addr=L1 N20 P1 S1") dbLoadRecords ("vpApp/absDb/H2O-SECTOR-PW-SH-Temp.db", "SECTOR=06")

#### #</aoi>

dbLoadRecords ("vpApp/facilitiesDb/Ambient-SECTOR-Temp.db", "SECTOR=05, NODE=18") dbLoadRecords ("vpApp/facilitiesDb/Ambient-SECTOR-Temp.db", "SECTOR=06, NODE=20")

#### **AOI Database Schema**



### AOI at Work

OI Edit Basic Search Results Page - Microsoft Internet Explorer e Edit View Favorites Iools Help			
Back • 🕥 - 💌 🙆 🏠 🔎 Search 🔆 Favorites			
ress ) ) http://maia/~quock/aoi_viewer_editor/action_aoi_edit_tools.ph	p 🔰 🛃 🐨		
AOI Search Criteria			
AOI Name Machine Technical S			
AOI Search Reset			
AOI Name	Edit Tools		
4 AOIs Found	Clear All Fields Delete AOI Save Changes Save As New AOI Reset Changes Exit AOI Edito		
<u>_sr_mps_system</u> aoi sr_mps_system_latch-cards	Create New AOI - Required Fields		
aoi_sr_mps_system_local-fault-cards	Define AOI General Information		
aoi_sr_mps_system_main	AOI Name Machine: Technical System: Unique Function: Children (Optional):		
	Cognizant 1 Undefined — 🔽		
	Cognizant 2 Undefined -		
	Customer Group Undefined —		
	Criticality -Undefined -		
	Description		
	Status — Undefined — 💌		
	Optional Fields		
	Define AOI General Information		
	Keywords: Define AOI Note		
Define AOI MODE Note: Define AOI MEDM Top Displays			
			URI
	Top Display:		
	Top Display.		
	Define AOI Revision History Comment		
	Comment		
	Define AOI Documents Document Type URI		

#### What's next for AOI?

#### Similarity Graph Analysis of Applications of Interest (AOI)

Examp	Example of AOI Properties Defined Numerically							
AOI	Criticality	Technical Systems	Machines	PV Writes	PV Reads	PVs to Other PVs	Documents	UPCs
1	2	1	2	21	32	5	5	3
2	4	1	1	11	100	26	2	1
3	1	2	1	35	84	15	6	2

Similarity graph analysis of an AOI is based on the principle of comparing the absolute value of the differences in the AOI properties.

Let  $p_i$  be the value of property i. A graph vertex v is then defined as  $(p_1, p_2, p_3, p_4, p_5, p_6, p_7, p_8)$  where each vertex in the graph corresponds to an AOI. That is,  $v_i$  corresponds to AOI *i*.

The dissimilarity function S is used to compare AOIs in pairs. Given the vertices

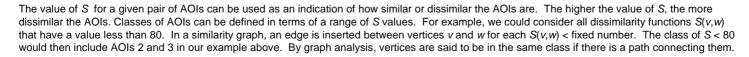
 $v=(\mathsf{p}_1,\,\mathsf{p}_2,\,\mathsf{p}_3,\,\mathsf{p}_4,\,\mathsf{p}_5,\,\mathsf{p}_6,\,\mathsf{p}_7,\,\mathsf{p}_8)$  and  $w=(\mathsf{q}_1,\,\mathsf{q}_2,\,\mathsf{q}_3,\,\mathsf{q}_4,\,\mathsf{q}_5,\,\mathsf{q}_6,\,\mathsf{q}_7,\,\mathsf{q}_8)$ 

we define the dissimilarity function S as

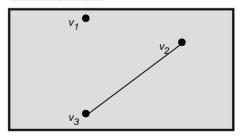
 $S(v,w) = |p_1 - q_1| + |p_2 - q_2| + |p_3 - q_3| + |p_4 - q_4| + |p_5 - q_5| + |p_6 - q_6| + |p_7 - q_7| + |p_8 - q_8|$ 

For the three example AOIs given in Table 1, the dissimilarity function S for each AOI pair is

 $S(v_1, v_2) = 107$ ,  $S(v_2, v_3) = 60$ ,  $S(v_1, v_3) = 81$ 



Similarity Graph



The IRMIS viewer Applications of Interest enables quick and intuitive access to control system information by:

- Parsing EPICS startup command files for current database load lines, and thus, current process variables (PVs)
- Acting as the central starting point for locating pertinent engineering drawings, procedures, revision history, etc. for a specific AOI
- Easily identifying closely associated AOIs through the naming convention and parent-child hierarchy structure
- Providing links to other IRMIS viewers to search for associated hardware and software details

With gratitude to Don Dohan, Janet Anderson, and Ned Arnold of the Advanced Photon Source at Argonne National Laboratory

